# Creating an Address Book Database

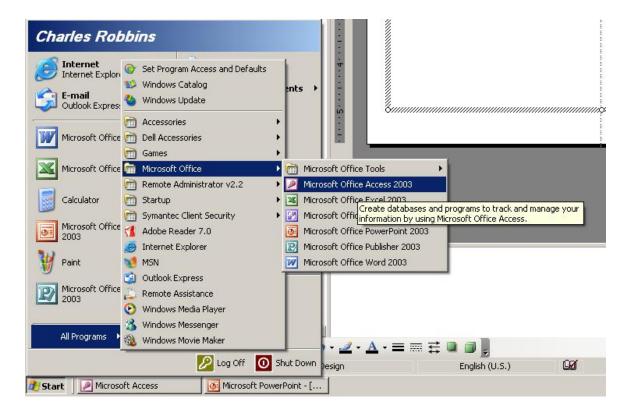
June 1, 2009

# Purpose of the Address Book

- Contains professional contacts
- Database is computer based (digital)
- Can integrate with Mail Merge programs

# Start Microsoft Access

Begin Microsoft Access by pressing the Start button and then click on All Programs. Choose Microsoft Office and finally Microsoft Office Access 2003.



#### Entering Microsoft Access

To initiate the new database, select File on the Menu Bar and pick New.

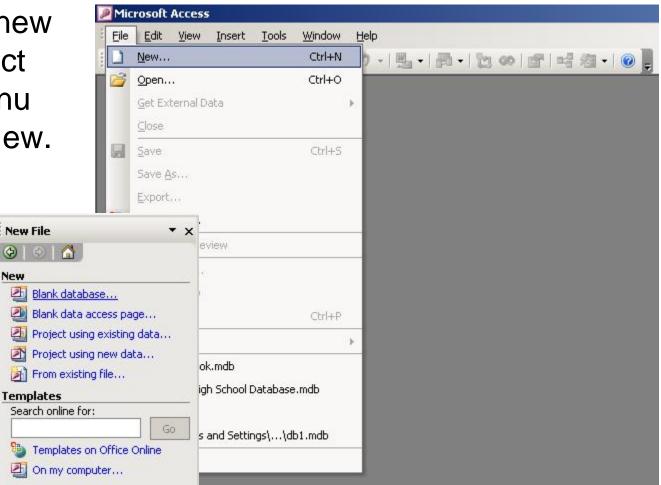
New

2

PN

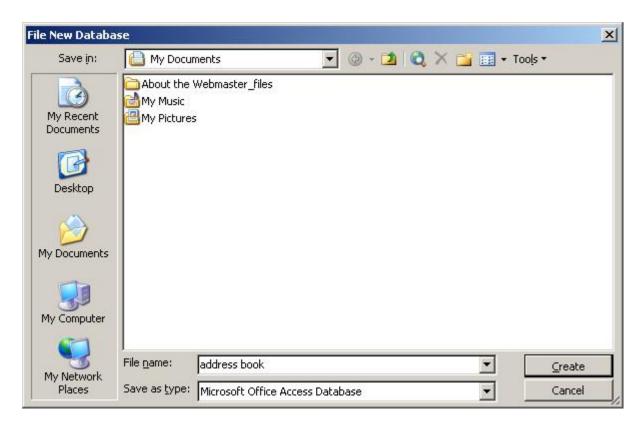
58

On the New file panel, select blank database



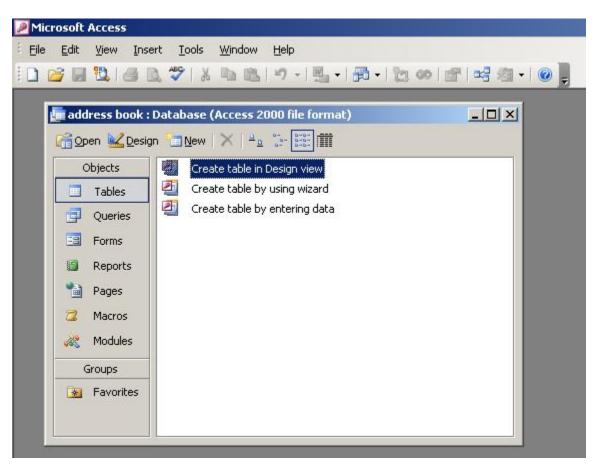
#### Save the Access Database

Unlike our experience with other Office programs, Access makes us save the file immediately. Save the file as Address Book.



In the Objects list, select Table and Create Table in Design View.

#### **Design View**



#### Making the Table Fields

Type "Last Name", tab to the next column and pick Text for the data type. Tab again to the description column and type "Please type your last name". The description content becomes the Help Desk information for the database.

Table1 : Table		
Field Name	Data Type	Description
Last Name	Text	Please type your last name
		Field Properties
General Lookup		
Field Size	50	
Format Input Mask Caption Default Value Validation Rule Validation Text Required		The field description is optional. It helps you describe the field and is also displayed in the status bar when you select this field on a form. Press F1 for help on
Allow Zero Length	Yes	descriptions.
Indexed	No	
Unicode Compression	Yes	
(ME Mode	No Control	
IME Sentence Mode Smart Tags	None	

#### **Additional Fields**

#### Add these additional fields:

**First Name** 

Middle Initial

**Street Address** 

**Apartment Number** 

City

State

Zip Code

Country

Home Phone Number

**Cell Phone Number** 

Work Phone Number

Fax Number

Personal Email

**Professional Email** 

Work Title

**Organization Name** 

Birthday

Comments

	Field Name	Data Type	Description		
)	Last Name	Text	Please type your last name		
2	First Name	Text	Please type your first name		
	Middle Initial	Text	Please type your middle initial		
	Street Address Text		Please type your street address		
	Apartment Number	Text	Please type your apartment number		
	City Text		Please type your city		
	State	Text	Please type your state		
	Zip Code	Text	Please type your zip code		
	Country	Text	Please type your country		
	Home Phone Number	Text	Please type your home phone number		
	Cell Phone Number	Text	Please type your cell phone number		
	Work Phone Number	Text	Please type your business phone number		
	Personal Email	Text	Please type your personal email		
	Professional Email	Text	Please type your professional email		
	Brithday	Text	Please type your birthday		
			Field Properties		
	General Lookup				
	General Lookup	50			
		50			
	Field Size	50			
	Field Size Format	50			
	Field Size Format Input Mask	50			
	Field Size Format Input Mask Caption	50	Field Properties		
	Field Size Format Input Mask Caption Default Value	50			
	Field Size Format Input Mask Caption Default Value Validation Rule Validation Text	50	Field Properties		
	Field Size Format Input Mask Caption Default Value Validation Rule Validation Text Required	No	Field Properties The maximum number of in the field. The largest		
	Field Size Format Input Mask Caption Default Value Validation Rule Validation Text Required Allow Zero Length	No Yes	Field Properties The maximum number of in the field. The largest		
	Field Size Format Input Mask Caption Default Value Validation Rule Validation Text Required Allow Zero Length Indexed	No Yes No	Field Properties The maximum number of in the field. The largest		
	Field Size Format Input Mask Caption Default Value Validation Rule Validation Text Required Allow Zero Length Indexed Unicode Compression	No Yes No Yes	Field Properties The maximum number of in the field. The largest		
	Field Size Format Input Mask Caption Default Value Validation Rule Validation Text Required Allow Zero Length Indexed	No Yes No	Field Properties The maximum number of in the field. The largest		

### Last Name Field Properties

After entering all of the field names, click on the Last Name field. Change the field size to 25. This means that a person's last name can only be 25 characters long. We can set a text field to 255 characters.

Field Name	Data Type		Description
Last Name	Text	Please type your last name	X-349495369324935
First Name	Text	Please type your first name	
Middle Initial	Text	Please type your middle initial	
Street Address	Text	Please type your street address	
Apartment Number	Text	Please type your apartment number	r:
City	Text	Please type your city	
State	Text Please type you		
Zip Code	Text Please type your zip code		
Country	Text	Please type your country	
Home Phone Number	Text	Please type your home phone numb	ber
Cell Phone Number	Text	Please type your cell phone number	
Work Phone Number	Text	Please type your business phone nu	umber
Personal Email	Text	Please type your personal email	
Professional Email	Text	Please type your professional email	
Brithday	Text	Please type your birthday	
			1
General Lookup			
1 roomap 1	25		1
Field Size	25		
Field Size	25		
Field Size Format Input Mask	25		
Field Size Format Input Mask Caption	25		
Field Size Format Input Mask Caption Default Value	25		
Field Size Format Input Mask Caption Default Value Validation Rule	25		
Field Size Format Input Mask Caption Default Value Validation Rule Validation Text			in the field. The la
Field Size Format Input Mask Caption Default Value Validation Rule Validation Text Required	No		in the field. The la
Field Size Format Input Mask Caption Default Value Validation Rule Validation Text Required Allow Zero Length	No Yes		in the field. The la
Field Size Format Input Mask Caption Default Value Validation Rule Validation Text Required Allow Zero Length Indexed	No Yes No		in the field. The la
Field Size Format Input Mask Caption Default Value Validation Rule Validation Text Required Allow Zero Length Indexed Unicode Compression	No Yes No Yes		in the field. The la
Field Size Format Input Mask Caption Default Value Validation Rule Validation Text Required Allow Zero Length Indexed Unicode Compression IME Mode	No Yes No Yes No Control		The maximum numb in the field. The la 255. Press
Field Size Format Input Mask Caption Default Value Validation Rule Validation Text Required Allow Zero Length Indexed Unicode Compression	No Yes No Yes		in the field. The la

### **First Name Field Properties**

Proceed to the First Name field. Change the field size to 25. This means that a person's first name can only be 25 characters long.

Field Name	Data Type	Description	
Last Name	Text	Please type your last name	
First Name	Text	Please type your first name	
Middle Initial	Text	Please type your middle initial	
Street Address Text		Please type your street address	
Apartment Number Text		Please type your apartment number	
City Text		Please type your city	
State Text		Please type your state	
Zip Code	Text	Please type your zip code	
		Please type your country	
Home Phone Number	Text	Please type your home phone number	
Cell Phone Number	Text	Please type your cell phone number	
Work Phone Number	Text	Please type your business phone number	
Personal Email	Text	Please type your personal email	
Professional Email	Text	Please type your professional email	
Brithday	Text	Please type your birthday	
t comulia a d		Field Properties	
General Lookup		Field Properties	
General   Lookup   Field Size	25	Field Properties	
Leopusp	25	Field Properties	
Field Size	25	Field Properties	
Field Size Format	25	Field Properties	
Field Size Format Input Mask	25	Field Properties	
Field Size Format Input Mask Caption	25		
Field Size Format Input Mask Caption Default Value	25	A field name can	
Field Size Format Input Mask Caption Default Value Validation Rule Validation Text	25	A field name can	
Field Size Format Input Mask Caption Default Value Validation Rule Validation Text Required		A field name can	
Field Size Format Input Mask Caption Default Value Validation Rule Validation Text	No	Field Properties	
Field Size Format Input Mask Caption Default Value Validation Rule Validation Text Required Allow Zero Length Indexed	No Yes	A field name can	
Field Size Format Input Mask Caption Default Value Validation Rule Validation Text Required Allow Zero Length	No Yes No	A field name can	
Field Size Format Input Mask Caption Default Value Validation Rule Validation Text Required Allow Zero Length Indexed Unicode Compression	No Yes No Yes	A field name can	

## Middle Name Field Properties

Proceed to the Middle Name field. Change the field size to 1. This means that a person's first name can only be 1 character long. Type >L at the input mask which will force the letter to be capitalized. At the Caption, type M.I. and this will be the field heading.

Field Name	Data Type	Description	
Last Name	Text	Please type your last name	
First Name	Text	Please type your first name	
Middle Initial	Text	Please type your middle initial	
Street Address Text		Please type your street address	
Apartment Number	Text	Please type your apartment number	
City Text		Please type your city	
State Text		Please type your state	
Zip Code	Text	Please type your zip code	
Country	Text	Please type your country	
Home Phone Number	Text	Please type your home phone number	
Cell Phone Number	Text	Please type your cell phone number	
Work Phone Number	Text	Please type your business phone number	
Personal Email	Text	Please type your personal email	
Professional Email	Text	Please type your professional email	
Brithday	Text	Please type your birthday	
General Lookup			
Field Size	1	1	
Format			
Input Mask	>		
Caption	M.I.		
Default Value			
Validation Rule			
Validation Text		A pattern for all	
Required	No		
Allow Zero Length	Yes		
Indexed	No		
	Yes		
	165		
	No Control		
IME Mode	No Control		
Unicode Compression IME Mode IME Sentence Mode Smart Tags	No Control None		

#### **Street and Apartment Number Properties**

The street field will stay the same.

The apartment number field size is 10. The caption is Apt No.

Field Name	Data Type	Description	
Last Name	Text	Please type your last name	
First Name	Text	Please type your first name	
Middle Initial	Text	Please type your middle initial	
Street Address	Text	Please type your street address	
Apartment Number	Text	Please type your apartment number	
City	Text	Please type your city	
State	Text	Please type your state	
Zip Code	Text	Please type your zip code	
Country	Text	Please type your country	
Home Phone Number	Text	Please type your home phone number	
Cell Phone Number	Text	Please type your cell phone number	
Work Phone Number	Text	Please type your business phone number	
Personal Email	Text	Please type your personal email	
Professional Email	Text	Please type your professional email	
Brithday	Text	Please type your birthday	
, ,	0.	Field Properties	
General Lookup		Field Properties	
Field Size	10	Field Properties	
Field Size Format	10	Field Properties	
Field Size Format Input Mask		Field Properties	
Field Size Format Input Mask Caption	10 Apt No.	Field Properties	
Field Size Format Input Mask Caption Default Value		Field Properties	
Field Size Format Input Mask Caption			
Field Size Format Input Mask Caption Default Value		A field name car	
Field Size Format Input Mask Caption Default Value Validation Rule Validation Text		A field name ca	
Field Size Format Input Mask Caption Default Value Validation Rule Validation Text Required	Apt No.	A field name car	
Field Size Format Input Mask Caption Default Value Validation Rule	Apt No.	A field name car	
Field Size Format Input Mask Caption Default Value Validation Rule Validation Text Required Allow Zero Length	Apt No. No Yes	A field name car	
Field Size Format Input Mask Caption Default Value Validation Rule Validation Text Required Allow Zero Length Indexed	Apt No. No Yes No	A field name car	
Field Size Format Input Mask Caption Default Value Validation Rule Validation Text Required Allow Zero Length Indexed Unicode Compression	Apt No. No Yes No Yes	Field Properties	

# **City and State Field Properties**

The city field will change to 25 characters.

Proceed to the state field. Change the field size to 2. This means that a person's first name can only be 2 character long. Type >LL at the input mask which will force the letter to be capitalized. For the default value, type OH and OH will be the text for state in each record.

Field Name	Data Type	Description		
Last Name	Text	Please type your last name		
First Name	Text	Please type your first name		
Middle Initial	Text	Please type your middle initial		
Street Address	Text	Please type your street address		
Apartment Number	Text	Please type your apartment number		
City Text		Please type your city		
State	Text	Please type your state		
Zip Code	Text	Please type your zip code		
Country	Text	Please type your country		
Home Phone Number	Text	Please type your home phone number		
Cell Phone Number	Text	Please type your cell phone number		
Work Phone Number	Text	Please type your business phone number		
Personal Email	Text	Please type your personal email		
Professional Email	Text	Please type your professional email		
Brithday	Text	Please type your birthday		
		Field Properties		
General Lookup		Field Properties		
Field Size	2	Field Properties		
Lookap		Field Properties		
Field Size	2 >LL	Field Properties		
Field Size Format	>11	Field Properties		
Field Size Format Input Mask		Field Properties		
Field Size Format Input Mask Caption	>11			
Field Size Format Input Mask Caption Default Value	>11			
Field Size Format Input Mask Caption Default Value Validation Rule Validation Text	>11			
Field Size Format Input Mask Caption Default Value Validation Rule Validation Text Required	>ll OH			
Field Size Format Input Mask Caption Default Value Validation Rule Validation Text	>LL OH <b>I</b> No			
Field Size Format Input Mask Caption Default Value Validation Rule Validation Text Required Allow Zero Length Indexed	>LL OH <b>I</b> No Yes			
Field Size Format Input Mask Caption Default Value Validation Rule Validation Text Required Allow Zero Length	>LL OH No Yes No			
Field Size Format Input Mask Caption Default Value Validation Rule Validation Text Required Allow Zero Length Indexed Unicode Compression	>LL OH No Yes No Yes			

# Zip Code and Country Properties

Proceed to the zip code field. Change the field size to 10. Select the three dotted icon to right of Input Mask. Save the table and name the table Address Book.

The Input Mask Wizard window will appear. Pick next and next. Then choose a zip code format with a dash or without a dash. Press Finish.

The country field will have a 25 character field size.

Field Name	Data
Last Name	Text
First Name	Text
Middle Initial	Text
Street Address	Text
Apartment Number	Text
City	Text
State	Text
Zip Code	Text
Country	Text
Home Phone Number	Text
Cell Phone Number	Text
Work Phone Number	Text
Personal Email	Text
Professional Email	Text
Brithday	Text

General Lookup

Field Size

Format Input Mask

Caption Default Value Validation Rule Validation Text

Required

Indexed

IME Mode

Allow Zero Length

Unicode Compression

IME Sentence Mode Smart Tags

#### Input Mask Wizard

	Which input mask matches	; how you want data to look?	
Data Ty	L		
Text	-		
Text	To see how a selected ma:	sk works, use the Try It box.	
Text	To change the Input Mask	list, click the Edit List button.	
Text	Input Mask:	Data Look:	
Text	14		
Text	Phone Number	(206) 555-1212	-
Text	Social Security Number Zip Code	831-86-7180 98052-6399	
Text	Extension	63215	
Text	Password	*****	
Text	Long Time	1:12:00 PM	-
Text			
Text	Try It:		
Text	N N		
Text			
Text	Edit List Cancel	< Back Next >	Finish
	Edit List Cancel	< <u>Back</u> <u>N</u> ext >	Einish
			Einish
		<pre>Properties</pre>	Einish
			Einish
Text			Einish
Text			Einish
Text	Field		Einish
	Field		Einish
Text	Field		Einish
Text	Field		<u>F</u> inish
Text	Field		
Text	Field	Properties	ne can be
Text 10 00000\-9999;;	Field	Properties A field name	ne can be
Text 10 00000\-9999;; No Yes	Field	Properties A field name	ne can be
Text 10 00000\-9999;; No Yes Yes (Duplicates	Field	Properties A field name	ne can be
Text 10 00000\-9999;; No Yes Yes (Duplicates Yes	Field	Properties A field name	ne can be
Text	Field	Properties A field name	ne can be

# **Phone Numbers Field Properties**

Proceed to the home phone number field. Change the field size to 15. Select the three dotted icon to right of Input Mask. Save the table.

The Input Mask Wizard window will appear. Pick next and next. Then choose a phone number format with dashes or parenthesis or without. Press Finish.

Repeat this process for each type of phone number in the address book database.

Proceed to the email field. Keep the field at 50 characters.

Address Book : Tabl		Input Mask Wizaru		
Field Name	Data	Which input mask matches h	ow you want data to look?	
Last Name	Text			
First Name	Text	To see how a selected mask	works, use the Try It box.	
Middle Initial	Text			
Street Address	Text	To change the Input Mask lis	t, click the Edit List button.	
Apartment Number	Text	Input Mask:	Data Look:	
City	Text	Phone Number	(206) 555-1212	
State	Text	Social Security Number	831-86-7180	
Zip Code	Text	Zip Code	98052-6399	
Country	Text	Extension	63215	
Home Phone Number	Text	Password	****	
Cell Phone Number	Text	Long Time	1:12:00 PM	
Work Phone Number	Text			
Personal Email	Text	Try It:		
Professional Email	Text			
Brithday	Text	Edit List Cancel	<pre></pre>	F
General Lookup				
Field Size	15			
Format				
Input Mask				
Caption				
Default Value				
Validation Rule				
Validation Text				
			A	patter
	No		A	patter
Required	No Yes		A	patter
Required Allow Zero Length	1.1		A	patter
Required Allow Zero Length Indexed	Yes			patter
Required Allow Zero Length Indexed Unicode Compression	Yes No Yes			patter
Required Allow Zero Length Indexed Unicode Compression IME Mode IME Sentence Mode	Yes No		A	patter

n for al

Input Mask Wizard

# **Birthday Field Properties**

Proceed to the work title field name. Change the field size to 25.

Go on to the organization name field name. Change the field size to 25.

Change the data type for the birthday field to Date/Time.

Field Name	Data Type	Description	
Last Name	Text	Please type your last name	
First Name	Text	Please type your first name	
Middle Initial	Text	Please type your middle initial	
Street Address	Text	Please type your street address	
Apartment Number Text		Please type your apartment number	
City Text		Please type your city	
State Text		Please type your state	
Zip Code	Text	Please type your zip code	
Country	Text	Please type your country	
Home Phone Number	Text	Please type your home phone number	
Cell Phone Number	Text	Please type your cell phone number	
Work Phone Number	Text	Please type your business phone number	
Personal Email	Text	Please type your personal email	
Professional Email	Text	Please type your professional email	
• Brithday	10/10	Please type your birthday	
	Text		
1	Memo	Field Properties	
	Number		
General Lookup	Date/Time Currency		
Field Size	50 AutoNumber		
Format	Yes/No		
Input Mask	OLE Object		
Caption	Hyperlink		
Default Value	Lookup Wizard		
Validation Rule			
Validation Text		The data type	
	N I -		
Required	No		
Allow Zero Length	Yes		
Indexed	No		
Unicode Compression	Yes		
IME Mode	No Control		
IME Sentence Mode	None		
Smart Tags			

# Birthday Field Properties (cont.)

Set the format to Long Date and the Input Mask to Short Date.

Keep the text field size at 255 characters for the comments field.

Field Name	Data Type			Description
Last Name	Text	Please ty	ype your last name	
First Name	Text		ype your first name	
Middle Initial	Text		ype your middle initial	
Street Address	Text		ype your street address	
Apartment Number	Text	Please ty	ype your apartment numbe	er
City	Text	Please ty	ype your city	
State	Text	Please ty	Please type your state	
Zip Code	Text	Please ty	Please type your zip code	
Country	Text	Please ty	ype your country	
Home Phone Number	Text	Please ty	ype your home phone num	ber
Cell Phone Number	Text	Please ty	ype your cell phone numbe	r
Work Phone Number	Text	Please t	Input Mask Wizard	
Personal Email	Text	Please t	Input Mask Wizaru	
Professional Email	Text	Please t	Which input mack match	es how you want data to look?
Brithday	Date/Time	Please t	which input mask match	es now you want data to look?
General Lookup	Long Date		and the Real States	sk list, click the Edit List button.
2			Input Mask:	Data Look:
nput Mask			Long Time	1:12:00 PM
Caption			Short Date	9/27/1969
Default Value			Short Time	13:12
alidation Rule	-		Medium Time	01:12 PM
			Medium Date	27-Sep-69
	No			12065 - 9969462963
/alidation Text Required	0.0			
	No		-	
Required	0.0		Try It:	
Required Indexed	No		Try It:	
Required Indexed ME Mode	No No Control		Try It:	
Required ndexed ME Mode ME Sentence Mode	No No Control		Try It:	el   < Back   Next >   Finish

# Changing to the Datasheet View

Click on the icon directly below File on the Menu Bar to change from Design View to Datasheet View. Type in your address book information to verify whether there are errors in the database. After placing three to four records in the new database, close the database.

Our next lesson will show everyone how to create a form for the address book table.