Appendix



2D Vector Challenge 1

Forces have both magnitude and direction. In this exercise, three forces are acting on a block with separate magnitudes and from different directions. Using your Computer Aided Design (CAD) program, find the resultant force of the three subcomponents in this system.

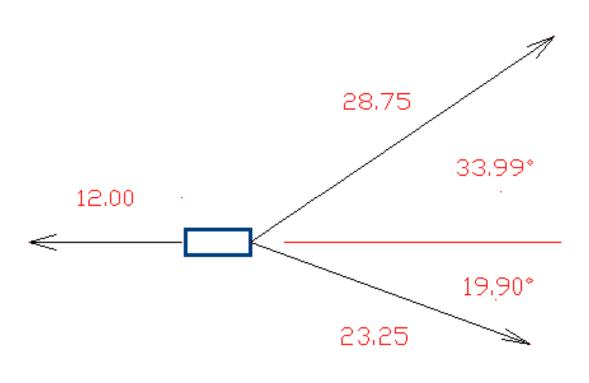


Figure A.1 – Three 2D Force Vectors

* World Class CAD Challenge 10-5 * - Draw a 7 inch by 3.5 inch rectangular block and illustrate a 28.75 pound force vector at 33.99 degrees above the X-axis, a 23.25 pound force vector at 19.90 degrees below the X-axis and a 12.00 pound force vector at 180 degrees around the X-axis. Add one force vector onto the other to compute the Resultant. Measure the magnitude and direction of the Resultant. Save the drawing as Adding Vectors 5.dwg

Send your best time and a copy of your drawing for verification to the authors of these problems to have your name, location and time posted. See the web site for instructions.

www.worldclasscad.com

Appendix



2D Vector Challenge 2

Forces have both magnitude and direction. In this exercise, three forces are acting on a block with separate magnitudes and from different directions. Using your Computer Aided Design (CAD) program, find the resultant force of the three subcomponents in this system.

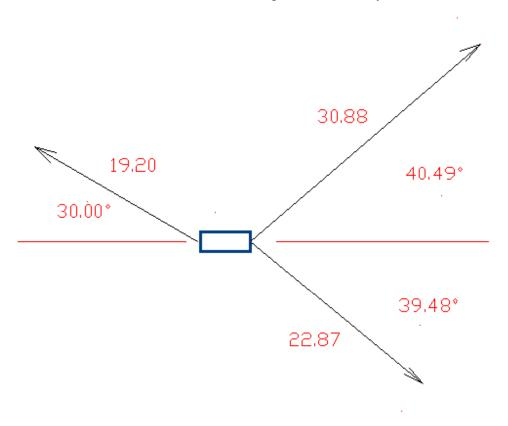


Figure A.2 – Three 2D Force Vectors

* World Class CAD Challenge 10-6 * - Draw a 7 inch by 3.5 inch rectangular block and illustrate a 30.88 pound force vector at 40.49 degrees above the X-axis, a 22.87 pound force vector at 39.48 degrees below the X-axis and a 19.20 pound force vector at 150 degrees around the X-axis. Add one force vector onto the other to compute the Resultant. Measure the magnitude and direction of the Resultant. Save the drawing as Adding Vectors 6.dwg

Send your best time and a copy of your drawing for verification to the authors of these problems to have your name, location and time posted. See the web site for instructions.

www.worldclasscad.com

Appendix



2D Vector Challenge 3

Forces have both magnitude and direction. In this exercise, three forces are acting on a block with separate magnitudes and from different directions. Using your Computer Aided Design (CAD) program, find the resultant force of the three subcomponents in this system.




Figure A.3 – Three 3D Force Vectors

* World Class CAD Challenge 10-7 * - Draw a 7 inch by 3.5 inch by 1.5 inch solid block and illustrate a 31.50 pound force vector at 53.90 degrees above the X-axis and a 21.50 pound force vector at 27.50 degrees below the X-axis. Add one more vector of 27.55 pounds force at 52.50 degrees above the XY-plane. Measure the magnitude and direction of the Resultant. Save the drawing as Adding 3D Vectors 2.dwg

Send your best time and a copy of your drawing for verification to the authors of these problems to have your name, location and time posted. See the web site for instructions.

www.worldclasscad.com